

"08" SERIES WALL MOUNTED TABLES, BENCHES & STORAGE CABINETS

Our wall mounted table and bench systems provide the most efficient use of space in a cafeteria or multi-purpose room setting. Individual benches and tables can be used while attached to the cabinets or easily removed from the cabinets allowing you to set your room up to meet each activities needs.

Cabinets are available in a number of different configurations. Multiple depth units can store up to four tables and eight benches. Recessed or surface mounted cabinets along with a variety of bench and table dimensions are available allowing you to purchase a system that is appropriate for every room's environment, regardless of room size or capacity requirements. Cabinets are shipped fully assembled and are made up of several components, anyone of which are field replaceable at a fraction of the cost of having to replace the whole cabinet.







WALL MOUNTED TABLES Length: 14' 13' 12' 10' Width: 28" or 30" Height: 25" 27" 29"

AND BENCHES
 Length: 14' 13' 12' 10'
 Width: 10" or 12"
 Height: 15" 17" 20"



Wheel chair accesability available



MITCHELL FURNITURE SYSTEMS





Keyed post lock

_____A



WALL MOUNTS



Automatic downlock



Hydraulic lift assist



Double top lock

Each table and bench set has sixteen points of contact with the cabinet when stored. When combined with leaf to leaf storage locks, keyed post locks, automatic locking hinges and an anti-jackknife lift assist design, the "08" series is one of the safest and most secure in the industry.









PORTABLES

NP-NPX-GP DIMENSIONS & FEATURES

Sizes: 12' 10' 8' Lengths 30" Table Top Width 27" or 29" Table Height 17" Bench Height

Seating: GP Short Benches or 8 12 16 Individual Seats NP Long Benches or 8 12 16 Individual Seats NPX Long Benches

12' Table Storage: Length 53-1/2", Width 34", Height 79-1/2"



NP 12/16 OR GP 12/16

Spacious seats are made just like the table top with a steel support plate under each. End and center legs are chrome with Jet Black powder coat finish on undercarriage. Stainless steel scuff plates.



M

NPX SERIES

The NPX has an open concept under benches for easy floor clean-up. Benches are supported with heavy gauge, horizontal steel truss supports. Available in Jet black or Chrome finish.



GP SERIES

This table features multiple twin seating and a combination of nickel-chromium-plated and black powder coated understructure. Solid-core high pressure laminated tops assure long-lasting quality.



Heavy -duty release handle for locking hinge. Automatic locking hinge.



PORTABLES




Tamper resistant storage lock.

SHAPED TABLE PROVIDES MORE SEATING

ST-4872 PORTABLES

WITH BENCH OR INDIVIDUAL SEATS This table's unique shape provides more seating in the same area than conventional tables and chairs. It rolls through standard doors in its storage position. End legs and center bench supports are either nickel-chrome or jet black. All other metal parts are powder coated.



Locks: Safety levers can be easily reached from either side of table.



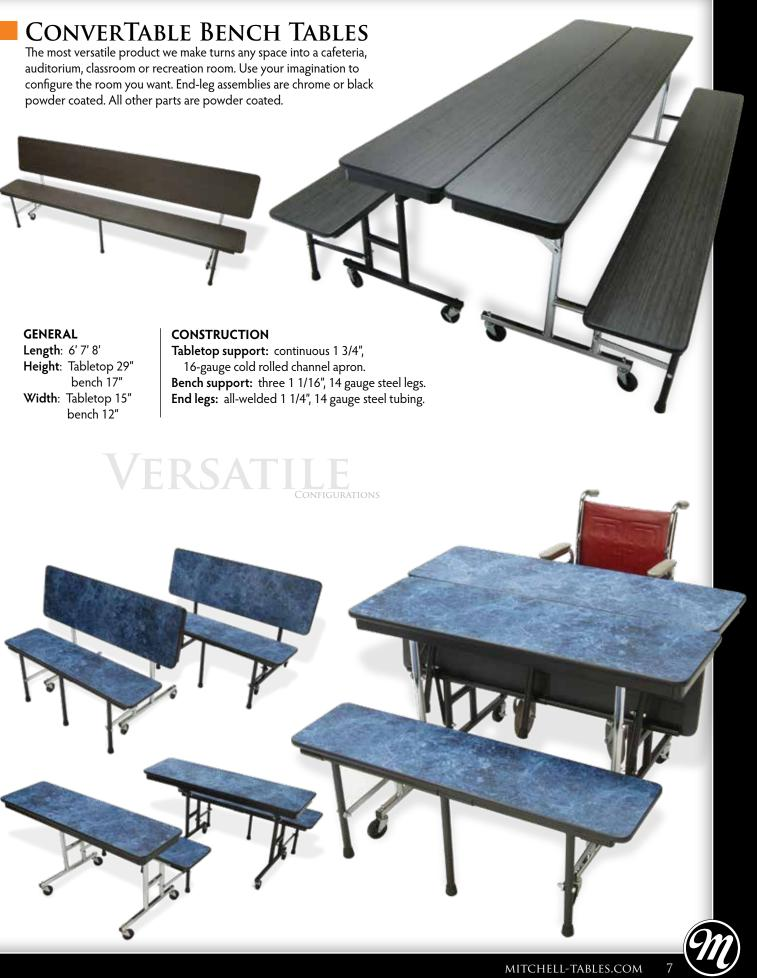
DESCRIPTION Shape: Elliptical 48" X 72" Table Height: 27"or 29" Seating Height: 17" Bench Seats: 40" X 10" Individual Seats: 16" X 10" CONSTRUCTION Center legs: 16 gauge 1" X 1" square tubing.

Chrome or Jet Black Powder Coated Leg

> Tabletop supports: Two full-length, 16-gauge cold steel apron channels.

Unitized: welded steel brackets and fittings.

Includes Standard PorTable Features







CONVERTABLE BENCHES



Fold-n-Roll Seminar AND TRAINING TABLES



Dual brace rod eliminates the center leg creating more seating space.

UNITABLES

This rugged multi-purpose table offers an unlimited number of uses. Metal parts available with nickel-chrome-plating or black powder coated finish. Fully enclosed torsion bars make for easy folding and unfolding. In the open position, four anchor pads hold the table in position.



WO-10 (Black powder coat)

Dun12 (Chrome leg)

Dun12 (Chrome leg)

FOLD-N-ROLL





SELECTION Length: 8' Width: 18" or 24" Height-Fixed: 29" Height-Adjustable: from 22" to 29" in one-inch increments

> **SELECTION** Length: 8' 10' or 12' Width: 30" Height: 27" or 29" **Folded Height:** 12' Unit — 79 1/2"





MITCHELL-TABLES.COM

SATURNA FOLDING TABLES

You cannot buy a better table. This is our top of the line table featuring a tough, non-mar top and floor glides, inverted "T" folding pedestal base for stability and strength with a nickelchromium finish. The support frame is tough, cold rolled steel with a powder coated finish. A bullnose edging of heavy contoured vinyl plastic protects the edges. Makes a nice stand-up desk.

SIZES Length: 36" to 96" Width: 18" to 36"

ADJUSTABLE HEIGHT From 22" to 29" in 1" increments From 29" to 36" in 1" increments From 36" to 39"

ROUND TABLE SIZES 48" and 60" diameter

TRAPEZOID TABLE SIZES 48" X 72" with 30" ends





Adjustable Legs

on All Model

FOLD-O-LEG TABLES

These heavy-duty, 29" high tables feature our patented Jack-Knife folding brace, which eliminates rattle and adds stability. A simple, strong compression spring allows easy opening and folding. All metal parts are heavy-gauge high-carbon steel, cold formed and rolled, and a black powder coated finish.

SIZES

Length: 36" to 96" Width: 18" to 36"

650 Series Seminar Fixed HEIGHT FOLDING TABLE Ideally suited for classroom, conference or lecture hall.

Available in powder coated or chrome end legs.

SIZES

Length: 60" 72" 96" Width: 18" 24" Height: 27" or 29"





FOLD-O-LEG STAGES / **STANDS / RISERS**

Our portable folding systems provide easy, safe and flexible setup for your entertainment and professional events. The stage, riser and platform units are only 2 1/2" thick when folded. A complete 70-piece orchestra requires a 4' W X 8'L X 5'H storage area. Available with portable folding stairs, guardrails and enclosure panels.

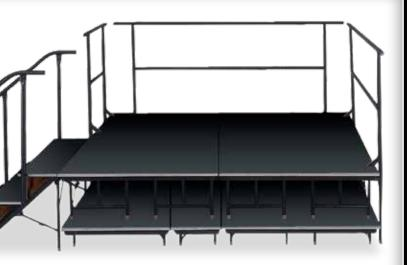
FEATURES

- Standard 8' X 4' units produce one-level platforms or stages.
- Multi-level stage arrangements for





STAGES/RISERS



MITCHELL-TABLES.COM



WITHSTANDS THE TEST OF TIME

Many of our tables are still in use after 40 years. They last that long because we simply build them better.

MORE STEEL

Our tables have a solid feel because we use more steel. But it's the unitized design that allows our tables to stand up to rugged use.

BETTER ENGINEERING

Whether folding, rolling or locking, a Mitchell product does it better and with less effort. Our engineers attention to quality ensures ease of use and long life.

FEATURES

Unitized Design for easy maneuverability and control.
Torsion Bars and Compression Springs for easy folding and unfolding.
Positive Locks securely hold table in folded or unfolded position.

LOWEST COST TO OWN

Compare price. Compare quality. Mitchell offers you more value for the money.

CUSTOM FLOOR PLANS...NO CHARGE

We specialize in doing floor plans that optimize space. Call us with any layout problem and we can provide the solution at no charge.



For over a century, we have been providing our customers with quality products for a wide array of uses. No matter what your needs we have the table that is right for you.



P.O Box 1156 • 1700 West St. Paul Ave. • Milwaukee WI 53201 Phone: 414.342.3111 • Toll Free: 800.290.5960 • Fax: 414.342.4239

sales@mitchell-tables.com

mitchell-tables.com